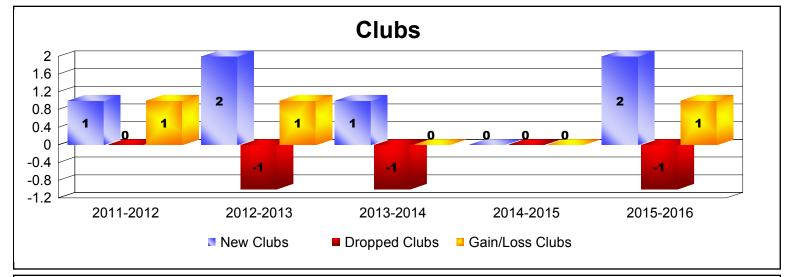
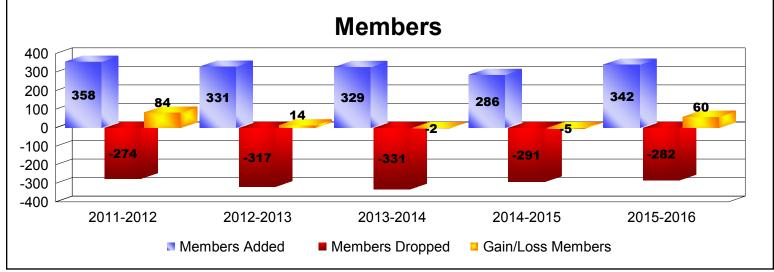
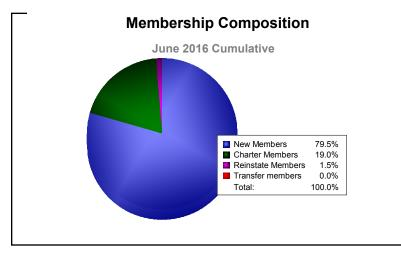
District 354 G

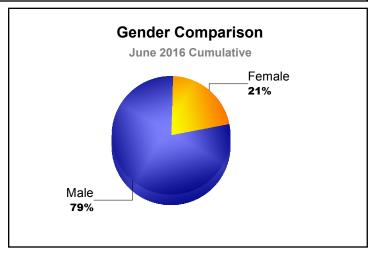
As of June 2016 Cumulative

Year	New Clubs	Dropped Clubs	Gain/ Loss Clubs	New Members	Charter Members	Reinstate Members	Transfer Members	Total Member Added	Total Members Dropped	Gain/ Loss Members
2011-2012	1	0	1	307	33	15	3	358	-274	84
2012-2013	2	-1	1	247	76	6	2	331	-317	14
2013-2014	1	-1	0	290	33	5	1	329	-331	-2
2014-2015	0	0	0	276	1	7	2	286	-291	-5
2015-2016	2	-1	1	272	65	5	0	342	-282	60
Average	1	-1	1	278	42	8	2	329	-299	30









MBR0065 Page 1 of 1 9/15/2016 10:43:59AM